

## **Cambridge International Examinations**

Cambridge Ordinary Level

CANDIDATE NAME					
CENTRE NUMBER			CANDIDATE NUMBER		

CHEMISTRY 5070/42

Paper 4 Alternative to Practical

May/June 2017

1 hour

Candidates answer on the Question Paper.

No Additional Materials are required.

#### **READ THESE INSTRUCTIONS FIRST**

Write your Centre number, candidate number and name on all the work you hand in.

Write in dark blue or black pen.

You may use an HB pencil for any diagrams or graphs.

Do not use staples, paper clips, glue or correction fluid.

DO NOT WRITE IN ANY BARCODES.

Answer all questions.

Write your answers in the spaces provided in the Question Paper.

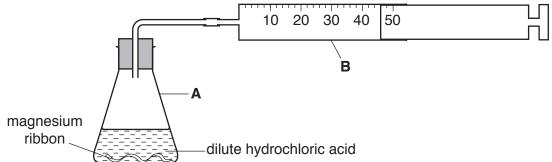
Electronic calculators may be used.

At the end of the examination, fasten all your work securely together.

The number of marks is given in brackets [ ] at the end of each question or part question.



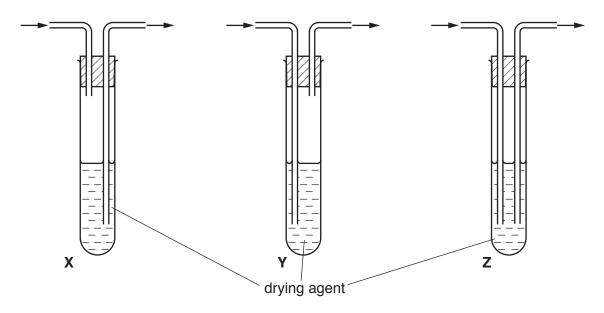
1 A student adds a known mass of magnesium ribbon to 100 cm<sup>3</sup> of dilute hydrochloric acid (an excess) in the apparatus shown. Hydrogen gas is evolved.



a)	(i)	Give a test and observation to identify hydrogen gas.	
		[	1]
	(ii)	Name apparatus <b>A</b> and <b>B</b> .	
		A	
		B	2]
	(iii)	What volume of hydrogen is collected in <b>B</b> ?	
		cm <sup>3</sup> [	1]

**(b) (i)** A student is asked to produce a dry sample of hydrogen by passing it through a drying agent.

The direction of flow of the gas through the apparatus is shown by the arrows.



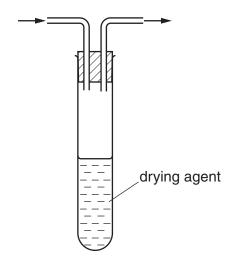
	Which apparatus,	X.	Y.	or Z.	should	be used	1?
--	------------------	----	----	-------	--------	---------	----

.....

Evn	lain	VOLIE	answ	n
-xu	ıaııı	voui	allow	/CI.

[2]

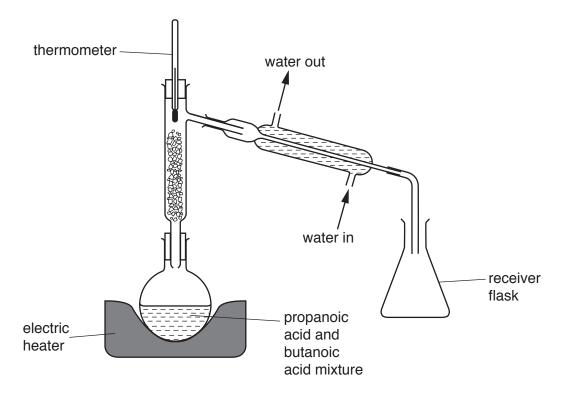
(ii) Explain why the student would **not** be able to produce a dry sample of the gas using the apparatus below.



[4

[Total: 7]

**2** A student separates propanoic acid (b.p. 141 °C) and butanoic acid (b.p. 164 °C) using the apparatus shown.



(a)	Ex	plain why the receiver flask must be left open.
		[1]
(b)	(i)	What is the reading on the thermometer when the first drops of liquid appear in the receiver flask?
	(ii)	°C [1] Name this liquid.
		[1]
	(iii)	How does the student know when all of this liquid has distilled over?
(0)	Ç.,	great a sofaty item that the student should use when doing this experiment
(c)		ggest a safety item that the student should use when doing this experiment. [1]

[Total: 5]

- 3 Copper(II) sulfate crystals contain water of crystallisation which may be removed by heating.
  - (a) You are to plan an experiment to find the percentage, by mass, of water in copper(II) sulfate crystals.

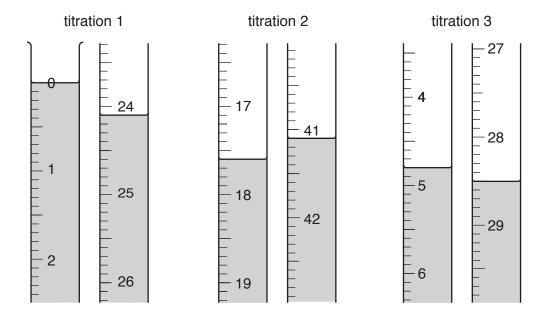
You should

- describe or draw a diagram of the apparatus that may be used to remove the water,
- suggest all the weighings that should be done,
- show how they may be used to calculate the percentage, by mass, of water.

	[5]
(b)	The formula for copper(II) sulfate crystals is $CuSO_4$ . $\mathbf{yH}_2O$ where $\mathbf{y}$ is the number of moles of water of crystallisation in one mole of crystals.
	A student does an experiment and finds that $y = 4$ . The correct value of $y$ for her sample is 5.
	Suggest an error in her experiment that would result in this difference. Explain how this error would lead to the lower value of ${\bf y}$ and suggest how the experiment could be improved to result in a correct value for ${\bf y}$ .
	You can assume that all her weighings were read and recorded correctly and that her calculation was correct.
	[3]

A st	uder	nt is asked to determine the percentage purity of a sample of impure magnesium carbonate.
(a)	The	sample is added to a previously weighed container, which is then reweighed.
		ss of container + impure magnesium carbonate = 8.20 g ss of container = 6.98 g
	Cal	culate the mass of impure magnesium carbonate used in the experiment.
(b)		sample is placed in a beaker and 50.0 cm <sup>3</sup> of 1.00 mol/dm <sup>3</sup> hydrochloric acid, an excess, dded.
	The	e mixture is allowed to react. Carbon dioxide is produced.
	Wh	at is observed in the flask as the reaction takes place?
		[1]
(c)	Wh	en the reaction has finished the solution is made up to 250 cm <sup>3</sup> with distilled water.
	This	s is solution <b>V</b> .
	(i)	In which apparatus should <b>V</b> be prepared?
		[1]
	(ii)	Using a pipette, $25.0\mathrm{cm^3}$ of $\mathbf{V}$ is transferred into a conical flask.
		Name a safety item that the student should attach to the pipette and suggest why it is used.
		safety item
		why it is used
		[2]
(d)	A fe	ew drops of methyl orange indicator are added to the conical flask.
		00 mol/dm <sup>3</sup> sodium hydroxide is added to the solution from a burette until an end-point is ched.
	Wh	at is the colour change of the methyl orange at the end-point?
	The	colour changes from to [1]

**(e)** The student does three titrations. The diagrams show parts of the burette with the liquid levels at the beginning and end of each titration.



Use the diagrams to complete the results table.

titration number	1	2	3
final burette reading/cm <sup>3</sup>			
initial burette reading/cm <sup>3</sup>			
volume of 0.100 mol/dm <sup>3</sup> sodium hydroxide/cm <sup>3</sup>			
best titration results (✓)			

### **Summary**

Tick  $(\checkmark)$  the best titration results.

Using these results, the average volume of 0.100 mol/dm<sup>3</sup> sodium hydroxide required is

C	m <sup>3</sup>	[4]
		ודו

(f) Calculate the number of moles of sodium hydroxide in the average volume of 0.100 mol/dm<sup>3</sup> sodium hydroxide.

..... moles [1]

(g) Using the equation and your answer to (f), deduce the number of moles of hydrochloric acid in 25.0 cm<sup>3</sup> of V.

$${\rm NaOH} \, + \, {\rm HC}{\it l} \, \longrightarrow \, {\rm NaC}{\it l} \, + \, {\rm H_2O}$$

..... moles [1]

(h)	Cal	culate th	e num	ber of	mole	s of h	ydroch	nloric a	cid in	250 cm	<sup>3</sup> of \	٧.				
															. moles	3 [1]
(i)	50.0	0 cm <sup>3</sup> of	1.00 m	nol/dn	n <sup>3</sup> hyc	lrochl	oric ac	id cont	ains (	ا 0030.0	nole	s of h	nydroch	loric	acid.	
		otract yo Irochlorio											number	of	moles	of
									-						moles	s [1]
(j)	The	equatio	n for t	he rea	ction	betwe	en ma	agnesiu	m ca	ırbonate	and	hydr	ochloric	acio	d is sho	wn.
				MgC	O <sub>3</sub> +	2HC	$: l \rightarrow$	MgCl <sub>2</sub>	+ H	<sub>2</sub> O + C	002					
		ng the gnesium	-			-		er to	(i),	deduc	e th	e n	umber	of	moles	of
															. moles	; [1]
(k)	(i)	Calcula	te the	mass	of ma	agnes	ium ca	arbonat	e in t	he sam	ple.					
		[The re	lative	formu	a ma	ss of ı	magne	sium c	arbor	nate is 8	84.]					
															Ç	<u>j</u> [1]
	(ii)	Using magne	your sium c	answ arbon	ers t ate.	o <b>(a</b> )	and	(k)(i),	cal	culate	the	perc	entage	pur	ity of	the
															%	o [1]
															[Total:	17]

- 5 You are provided with aqueous solutions of four different metal sulfates.
  - chromium(III) sulfate
  - copper(II) sulfate
  - iron(II) sulfate
  - iron(III) sulfate

(a)	Using reagents that are available in a laboratory, suggest a test that can be done to confirm
	the presence of the sulfate ion in each of the four solutions.

test	
observation	
	[3]

**(b) (i)** In order to identify the cation present in each solution a small volume of aqueous sodium hydroxide is added to 1 cm<sup>3</sup> of each solution in a test-tube, followed by an excess of the reagent.

The observations for each test are recorded in the table.

Complete the table by deducing the cation present in each solution.

addition of a small volume of aqueous sodium hydroxide	addition of excess aqueous sodium hydroxide	cation present
red-brown ppt	insoluble in excess	
light blue ppt	insoluble in excess	
green ppt	insoluble in excess	
green ppt	soluble in excess	

[4]

(ii) A small volume of aqueous ammonia is added to 1 cm<sup>3</sup> of each solution in a test-tube, followed by an excess of this reagent.

Record in the table the observations which correspond to the presence of each cation.

addition of a small volume of aqueous ammonia	addition of an excess of aqueous ammonia	cation present
		Cr <sup>3+</sup>
		Fe <sup>2+</sup>
		Cu <sup>2+</sup>
		Fe <sup>3+</sup>

[4]

[Total: 11]

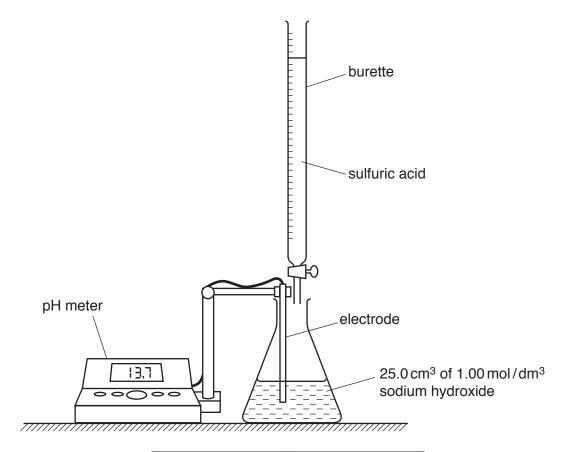
PLEASE TURN OVER.

**6** A student prepares a sample of sodium sulfate crystals using a titration method.

The student transfers  $25.0\,\mathrm{cm^3}$  of  $1.00\,\mathrm{mol/dm^3}$  sodium hydroxide to a conical flask and adds dilute sulfuric acid from a burette.

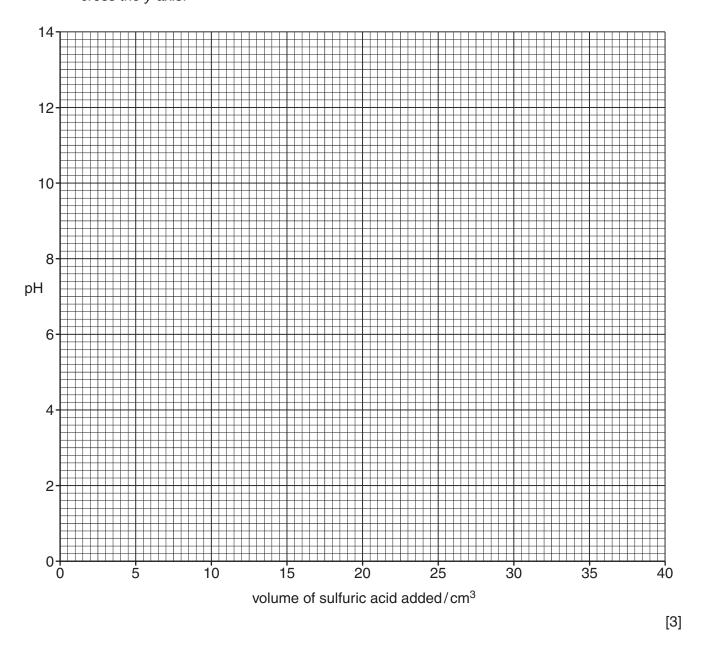
After each addition of sulfuric acid, the student records the pH of the solution, measured by a pH meter.

The apparatus and table of results are shown.



volume of sulfuric acid added/cm <sup>3</sup>	pH value
5.0	13.7
10.0	13.5
20.0	12.2
22.0	11.8
24.0	11.2
26.0	10.0
28.0	4.2
30.0	3.0
40.0	1.2

(a) Plot the points on the grid. Draw a smooth curve through all of the points. Extend your line to cross the *y*-axis.



**(b)** Use the graph to answer the following questions.

(i) What is the pH of 25.0 cm<sup>3</sup> of 1.00 mol/dm<sup>3</sup> sodium hydroxide?

.....[1]

(ii) What is the pH of the solution when 15.0 cm<sup>3</sup> of acid is added?

.....[1]

(c)	(i)	At the end-point of the titration, the pH changes rapidly when only a small volume of acid is added.
		Use your graph to suggest the pH of the solution at the end-point.
		[1]
	(ii)	Using your answer to <b>(i)</b> and your graph, what volume of acid is required to neutralise 25.0 cm <sup>3</sup> of 1.00 mol/dm <sup>3</sup> sodium hydroxide?
		cm <sup>3</sup> [1]
(d)	Sul	furic acid reacts with sodium hydroxide.
		$H_2SO_4 + 2NaOH \rightarrow Na_2SO_4 + 2H_2O$
		ng the equation and your answer to <b>(c)(ii)</b> , calculate the concentration of sulfuric acid d in the experiment.
		1/1 3 701
		mol/dm <sup>3</sup> [2]
(e)	Des	scribe how a student makes pure, dry crystals from aqueous sodium sulfate.
	••••	[3]
		[Total: 12]

# **BLANK PAGE**

## **BLANK PAGE**

Permission to reproduce items where third-party owned material protected by copyright is included has been sought and cleared where possible. Every reasonable effort has been made by the publisher (UCLES) to trace copyright holders, but if any items requiring clearance have unwittingly been included, the publisher will be pleased to make amends at the earliest possible opportunity.

To avoid the issue of disclosure of answer-related information to candidates, all copyright acknowledgements are reproduced online in the Cambridge International Examinations Copyright Acknowledgements Booklet. This is produced for each series of examinations and is freely available to download at www.cie.org.uk after the live examination series.

Cambridge International Examinations is part of the Cambridge Assessment Group. Cambridge Assessment is the brand name of University of Cambridge Local Examinations Syndicate (UCLES), which is itself a department of the University of Cambridge.