

# **Cambridge International Examinations**

Cambridge International Advanced Subsidiary and Advanced Level

ECONOMICS 9708/22

Paper 2 Data Response and Essay

May/June 2017
1 hour 30 minutes

No Additional Materials are required.

### **READ THESE INSTRUCTIONS FIRST**

An answer booklet is provided inside this question paper. You should follow the instructions on the front cover of the answer booklet. If you need additional answer paper ask the invigilator for a continuation booklet.

### **Section A**

Answer Question 1.


Brief answers only are required.

#### **Section B**

Answer **one** question.

You may answer with reference to your own economy or other economies that you have studied where relevant to the question.

The number of marks is given in brackets [ ] at the end of each question or part question.



International Examinations

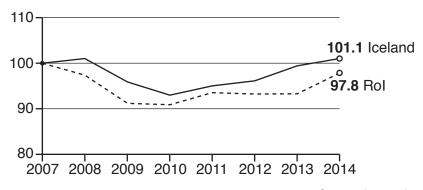
#### Section A

Answer this question.

## The miraculous story of Iceland

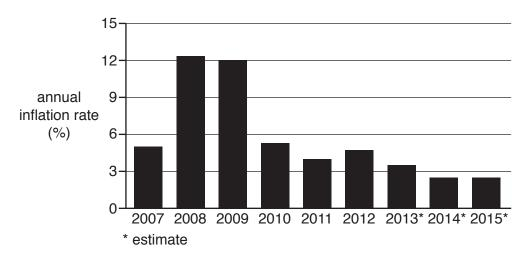
1

Fig. 1: Indices of the national output of Iceland and the Republic of Ireland (Rol) 2007–2014 (2007 = 100)



Source: International Monetary Fund (IMF)

Fig. 2: Inflation in Iceland 2007-2015



Source: IMF

As a result of the financial crisis of 2007–2008 both Iceland and the Republic of Ireland (RoI) had to seek help from the International Monetary Fund (IMF). In total, Iceland borrowed US\$4.6 billion, with US\$2.1 billion of that coming from the IMF and the other US\$2.5 billion from neighbouring Scandinavian countries. In exchange for help, Iceland was forced to sharply reduce government spending – introducing more austerity than the RoI did. Not only that, but Iceland also increased interest rates to 18% in the immediate aftermath of the crisis to reduce inflation. It gradually cut interest rates afterward, but it was not until 2011 that they fell to 4.25%.

The biggest difference between the two economies is that Iceland has its own currency, the krona. Iceland manages its foreign exchange rate through intervention in the foreign exchange market and through interest rate changes. Insufficient foreign exchange reserves meant that the value of the krona fell by nearly 60% between the end of 2007 and the end of 2008. The RoI, on the other hand, did not have its own currency that it could devalue. It is part of the eurozone, where each country uses the euro, and the RoI authorities have no control over its value.

© UCLES 2017 9708/22/M/J/17

Iceland's recovery has been better than the Rol's despite the fact that Iceland's recession was much more serious than the Rol's. The Icelandic economy has recovered surprisingly strongly since 2010. The large devaluation of the krona against both the US dollar and the euro helped. There has been a big boost from tourism. Unemployment, which peaked at 9% of the workforce at the worst of the crisis, is now back down to 5%. In the Rol, unemployment is falling but is still 9.8% of the workforce. Iceland's economy has now recovered roughly to its pre-crisis peak. The IMF predicts that Iceland's output will grow by 3.5% this year. The current account deficit, which was 25% of national income in 2009, has been eliminated and there is now a current account surplus. The government also ran a budget surplus last year for the first time since the crisis.

Source: Matt O'Brien, The Washington Post, 17 June 2015

- (a) Use production possibility curves to compare the changes in the output of the Rol and Iceland shown in Fig. 1. [3]
- (b) (i) Use Fig. 2 to compare the general price level in Iceland in 2007 and 2015. [1]
  - (ii) Explain **two** ways in which the fall in the value of the krona between the end of 2007 and the end of 2008 might have caused the rise in the rate of inflation shown in Fig. 2. [6]
- (c) Explain the factors that determine whether the devaluation of a currency such as the Icelandic krona would turn a current account deficit into a surplus. [4]
- (d) Consider whether the costs to an economy of managing its exchange rate outweigh the benefits of such a system. [6]

# **Section B**

#### Answer **one** question.

- 2 (a) Explain the role of the factor enterprise in allocating resources in a market economy when there is an increase in the demand for a good. Use a diagram to support your answer. [8]
  - (b) Discuss **two** methods of increasing the provision of merit goods in a mixed economy. Consider which is more likely to be effective. [12]
- (a) Explain how economists use the concept of elasticity to distinguish between substitute goods and complementary goods.
  - (b) Discuss which measure of the different types of elasticity of demand is most useful for a business when setting the price for its product. [12]
- 4 (a) Explain the difference between fiscal policy and monetary policy. Show how each can be used to increase aggregate demand. [8]
  - (b) Discuss whether supply side policy is more likely to be successful than fiscal policy when an economy is faced with inflation. [12]

© UCLES 2017 9708/22/M/J/17

4

## **BLANK PAGE**

Permission to reproduce items where third-party owned material protected by copyright is included has been sought and cleared where possible. Every reasonable effort has been made by the publisher (UCLES) to trace copyright holders, but if any items requiring clearance have unwittingly been included, the publisher will be pleased to make amends at the earliest possible opportunity.

To avoid the issue of disclosure of answer-related information to candidates, all copyright acknowledgements are reproduced online in the Cambridge International Examinations Copyright Acknowledgements Booklet. This is produced for each series of examinations and is freely available to download at www.cie.org.uk after the live examination series.

Cambridge International Examinations is part of the Cambridge Assessment Group. Cambridge Assessment is the brand name of University of Cambridge Local Examinations Syndicate (UCLES), which is itself a department of the University of Cambridge.

© UCLES 2017 9708/22/M/J/17