## MARK SCHEME for the May/June 2011 question paper

## for the guidance of teachers

# 9709 MATHEMATICS

9709/52

Paper 5, maximum raw mark 50

This mark scheme is published as an aid to teachers and candidates, to indicate the requirements of the examination. It shows the basis on which Examiners were instructed to award marks. It does not indicate the details of the discussions that took place at an Examiners' meeting before marking began, which would have considered the acceptability of alternative answers.

Mark schemes must be read in conjunction with the question papers and the report on the examination.

• Cambridge will not enter into discussions or correspondence in connection with these mark schemes.

Cambridge is publishing the mark schemes for the May/June 2011 question papers for most IGCSE, GCE Advanced Level and Advanced Subsidiary Level syllabuses and some Ordinary Level syllabuses.



Page 2	Mark Scheme: Teachers' version	Syllabus	Paper
	GCE AS/A LEVEL – May/June 2011	9709	52

#### Mark Scheme Notes

Marks are of the following three types:

- M Method mark, awarded for a valid method applied to the problem. Method marks are not lost for numerical errors, algebraic slips or errors in units. However, it is not usually sufficient for a candidate just to indicate an intention of using some method or just to quote a formula; the formula or idea must be applied to the specific problem in hand, e.g. by substituting the relevant quantities into the formula. Correct application of a formula without the formula being quoted obviously earns the M mark and in some cases an M mark can be implied from a correct answer.
- A Accuracy mark, awarded for a correct answer or intermediate step correctly obtained. Accuracy marks cannot be given unless the associated method mark is earned (or implied).
- B Mark for a correct result or statement independent of method marks.
- When a part of a question has two or more "method" steps, the M marks are generally independent unless the scheme specifically says otherwise; and similarly when there are several B marks allocated. The notation DM or DB (or dep\*) is used to indicate that a particular M or B mark is dependent on an earlier M or B (asterisked) mark in the scheme. When two or more steps are run together by the candidate, the earlier marks are implied and full credit is given.
- The symbol √ implies that the A or B mark indicated is allowed for work correctly following on from previously incorrect results. Otherwise, A or B marks are given for correct work only. A and B marks are not given for fortuitously "correct" answers or results obtained from incorrect working.
- Note: B2 or A2 means that the candidate can earn 2 or 0. B2/1/0 means that the candidate can earn anything from 0 to 2.

The marks indicated in the scheme may not be subdivided. If there is genuine doubt whether a candidate has earned a mark, allow the candidate the benefit of the doubt. Unless otherwise indicated, marks once gained cannot subsequently be lost, e.g. wrong working following a correct form of answer is ignored.

- Wrong or missing units in an answer should not lead to the loss of a mark unless the scheme specifically indicates otherwise.
- For a numerical answer, allow the A or B mark if a value is obtained which is correct to 3 s.f., or which would be correct to 3 s.f. if rounded (1 d.p. in the case of an angle). As stated above, an A or B mark is not given if a correct numerical answer arises fortuitously from incorrect working. For Mechanics questions, allow A or B marks for correct answers which arise from taking *g* equal to 9.8 or 9.81 instead of 10.



© University of Cambridge International Examinations 201

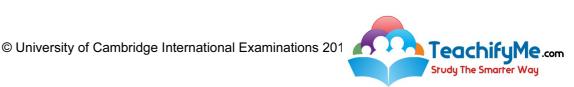
Page 3	Page 3 Mark Scheme: Teachers' version		Paper
	GCE AS/A LEVEL – May/June 2011	9709	52

The following abbreviations may be used in a mark scheme or used on the scripts:

- AEF Any Equivalent Form (of answer is equally acceptable)
- AG Answer Given on the question paper (so extra checking is needed to ensure that the detailed working leading to the result is valid)
- BOD Benefit of Doubt (allowed when the validity of a solution may not be absolutely clear)
- CAO Correct Answer Only (emphasising that no "follow through" from a previous error is allowed)
- CWO Correct Working Only – often written by a 'fortuitous' answer
- ISW Ignore Subsequent Working
- MR Misread
- PA Premature Approximation (resulting in basically correct work that is insufficiently accurate)
- SOS See Other Solution (the candidate makes a better attempt at the same question)
- SR Special Ruling (detailing the mark to be given for a specific wrong solution, or a case where some standard marking practice is to be varied in the light of a particular circumstance)

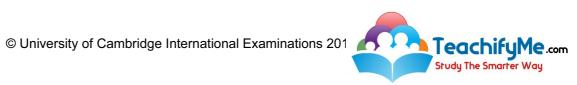
### Penalties

- MR –1 A penalty of MR –1 is deducted from A or B marks when the data of a question or part question are genuinely misread and the object and difficulty of the question remain unaltered. In this case all A and B marks then become "follow through  $\sqrt{2}$ " marks. MR is not applied when the candidate misreads his own figures – this is regarded as an error in accuracy. An MR -2 penalty may be applied in particular cases if agreed at the coordination meeting.
- PA –1 This is deducted from A or B marks in the case of premature approximation. The PA -1 penalty is usually discussed at the meeting.



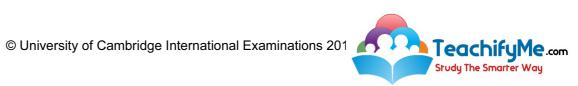
Page 4 Mark Scheme: Teachers' version		Syllabus	Paper
	GCE AS/A LEVEL – May/June 2011	9709	52

1	(i)	$16L\cos\theta = 4 \times 2L$	M1	Moments about A, accept $L = 1$
1	(1)	$\theta = 60^{\circ} \text{ or } \pi/3^{\circ} \text{ or } 1.05^{\circ}$	A1	Moments about A, accept L – 1
		$v = 00  01  \pi 75  01  1.05$	[2]	
	(ii)	$X = 4\sin 60^{\circ}$ and $Y = 16 - 4\cos 60^{\circ}$	B1	
		$=\sqrt{[(4\sin 60^{\circ})^{2} + (16 - 4\cos 60^{\circ})^{2}]}$	M1	$\tan \alpha = (16 - 4\cos 60^\circ) / (4\sin 60^\circ)$
		= 14.4 N	A1ft	ft cv(X,Y). $\alpha = 76.1^{\circ}$
		$\alpha = 76.1^{\circ}$	B1	R = 14.4 N
			[4]	
2	(i)	C of M semi-circle = $4 \times 0.2/(3 \pi)$	B1	(0.08488)
		$\pi 0.2^2$ 0.2 0.4 <i>h h</i>	M1	Moments about a relevant point.
		$\frac{\pi 0.2^2}{2} \times 4 \times \frac{0.2}{3\pi} = \frac{0.4h}{2} \times \frac{h}{3}$	A1	
		= 0.283	A1	
			[4]	
	(ii)	$\tan\theta = 0.283/0.2$	M1	$tanADO = h/0.2$ , $ADO = 54.75^{\circ}$
		$\cos\theta = \text{XD}/0.2 \ (= 0.5774)$	M1	For candidates ADO
		XD = 0.115 m	A1	
		OR		
		$\tan \alpha = 0.2/0.283$	M1	$\tan DAO = 0.2/h, DAO = 35.25$
		$\sin \alpha = XD/0.2 \ (= 0.5774)$	M1	For candidate's DAO
		XD = 0.115 m	A1	
			[3]	
3	(i)	$R\cos 30^{\circ} + T\cos 60^{\circ} = 0.5g$	M1	or with $R = T = F$
		$F = 0.5g/(\cos 30^\circ + \cos 60^\circ)$	A1	F = 3.660 = R = T
		$T\sin 60^{\circ} - R \sin 30^{\circ} = 0.5 v^2 / 0.1$	M1	Newton's Second Law with radial acceleration
		$v = 0.518 m s^{-1}$	A1	
			[4]	
	(ii)	R = 0	B1	Could be implied
		$T\cos 60^\circ = 0.5g$	M1	T = 10 N
		$T\sin 60^\circ = 0.5 \times \omega^2 \times 0.1$	M1	Newton's Second Law with radial acceleration
		$\omega = 13.2 \text{ rads}^{-1}$	A1	
		OR		
		$\mathbf{R} = 0$	B1	Could be implied
		$mv^2 \sin 30^\circ/r \text{ or } mr \omega^2 \sin 30^\circ$	M1	
		= mgcos30°	M1	
		$\omega = 13.2 \text{ rad s}^{-1}$	A1	
			[4]	



Page 5	Page 5 Mark Scheme: Teachers' version		Paper
	GCE AS/A LEVEL – May/June 2011	9709	52

4	(i)	0.24g = 12(x)/0.5 x = 0.1	M1 A1	Finds position for equilibrium
		EITHER $\frac{1}{2} \times 0.24 \times 3^2 + 12 \times (0.8 - 0.5)^2 / (2 \times 0.5) =$ $0.24v^2 / 2 + 12 \times 0.1^2 / (2 \times 0.5)$ + 0.24g(0.8 - 0.5 - 0.1) $v = 3.61 \text{ ms}^{-1}$	M1 A1 A1	Energy balance, initial to equilibrium positions
		OR 0.24vdv/dx = mg - 12x/0.5 $0.24v^2/2 = 2.4x - 12x^2$ (+ c) v = 3, x = 0.3, c = 1.44	M1 A1	Using Newton's Second Law
		$x = 0.1, v = 3.61 \text{ ms}^{-1}$	A1 [5]	Or uses limits
	(ii)	$0.24 \times 3^{2}/2 + 12 \times (0.8 - 0.5)^{2}/(2 \times 0.5) =$ 0.24g(0.8 + x) x = 0.1m s = (0.5 + 0.1) = 0.6 m	M1 A1 A1 A1	Initial KE + initial EE = Final PE
		OR $\frac{1}{2} \times 12 \times 0.3^2 / 0.5 + \frac{1}{2} \times 0.24 \times 3^2$ $= \frac{1}{2} \times 0.24 v^2 + 0.24 \times 10 \times 0.3$	M1	Initial EE + Initial KE = (KE + PE) at equilibrium position
		$v = \sqrt{12}$ Either 0 = 12 - 2 × 10s s = 0.6 Or $\frac{1}{2} \times 0.24 \times 12 = 0.24 \times 10s$ s = 0.6	A1 M1 A1 M1 A1	Using $v^2 = u^2 + 2as$ Using KE at equilibrium position = Final PE
		OR $\frac{1}{2} \times 12 \times 0.3^2 / 0.5 + \frac{1}{2} \times 0.24 \times 3^2$ = 0.24 × 10y y = 0.9 s = 0.9 - 0.3 = 0.6	M1 A1 A1 A1 [4]	Initial EE + Initial KE = Final PE where y is the distance above the start



Page 6	Page 6 Mark Scheme: Teachers' version		Paper
	GCE AS/A LEVEL – May/June 2011	9709	52

			r	<u>ر</u> ــــــــــــــــــــــــــــــــــــ
5	(i)	$dv/dt = -2.5k \sqrt{v}$ $\int v^{-0.5} dv = -2.5k \int dt$ $v^{0.5} / 0.5 = -2.5kt (+ c)$ $t = 0, v = 9 \text{ hence } c = 6 \text{ and}$ $t = 2, v = 4 \text{ hence } k = 0.4$ $v = (6 - t)^2 / 4 = (t - 6)^2 / 4$ AG	B1 M1 A1 M1 A1 [5]	$0.4 dv/dt = -k \sqrt{v}$ LHS = $0.8 \sqrt{v}$ $\sqrt{v} = (6 - t)/2$ Uses correct limits
	(ii)	$x = \int (t-6)^{2}/4dt$ $x = (t-6)^{3}/(3 \times 4) (+ c)$ t = 0, x = 0  hence  c = 18 $x(3) = 18 - (3-6)^{3}/12$ x(3) = 15.75	M1 A1 M1 A1	$\int (6-t)^{2} / 4dt$ -(6-t) <sup>3</sup> /(3 × 4) (+ c) Or uses limits 0, 3 Accept 15.7 or 15.8
		OR $\int v^{\frac{1}{2}} dv = \int -dx$ $\frac{2}{3} v^{\frac{3}{2}} = -x (+c)$ $x = 18 - \frac{2}{3} v^{\frac{3}{2}}$ x = 15.75	M1 A1 M1 A1 [4]	From $mvdv/dx = -k\sqrt{v}$ Using $v = 9$ , $x = 0$ so $c = 18$ Put $t = 3$ to find $v = 2.25$
6	(i)	$x = (26\cos 30^{\circ}) \times 2.3$ y = (26sin30°) × 2.3 + g × 2.3 <sup>2</sup> /2 d <sup>2</sup> = 51.8 <sup>2</sup> + 56.35 <sup>2</sup> d = 76.5 m	B1 B1 M1 A1 [4]	= 51.788 = 56.35
	(ii)	$80 = (26\sin 30^{\circ})t + 10t^{2}/2$ t = 2.91s [or (42.06-13)/10] $x = (2.906 \times 26\cos 30^{\circ}) = 65.4 \text{ m}$ <b>OR</b> $80 = x\tan 30^{\circ} + 10x^{2}/(2 \times 26^{2} \times \cos^{2} 30^{\circ})$ x = 65.4	M1 A1 A1 M1 M1 A1 [3]	or $v^2 = (26\sin 30^\circ)^2 + 2 \times 10 \times 80$ with v = 42.06 $= 26\sin 30^\circ + 10t$ solved for t Uses trajectory equation Attempts to solve the quadratic equation
	(iii)	$v^{2} = (26\sin 30^{\circ})^{2} + 2g \times 80$ $V^{2} = (26\sin 30^{\circ})^{2} + 2g \times 80 + (26\cos 30^{\circ})^{2}$ $V = 47.7 \text{ ms}^{-1}$ $\alpha = \tan^{-1} [(42.06)/(26\cos 30^{\circ})] = 61.8^{\circ}$	B1 M1 A1 A1 [4]	v = 42.06. Accept v = $26\sin 30^{\circ} + 10 \times 2.91$ or award correct method to find $\alpha$ Below horizontal (1.08)

