## MARK SCHEME for the October/November 2011 question paper

## for the guidance of teachers

# 9709 MATHEMATICS

9709/43

Paper 4, maximum raw mark 50

This mark scheme is published as an aid to teachers and candidates, to indicate the requirements of the examination. It shows the basis on which Examiners were instructed to award marks. It does not indicate the details of the discussions that took place at an Examiners' meeting before marking began, which would have considered the acceptability of alternative answers.

Mark schemes must be read in conjunction with the question papers and the report on the examination.

• Cambridge will not enter into discussions or correspondence in connection with these mark schemes.

Cambridge is publishing the mark schemes for the October/November 2011 question papers for most IGCSE, GCE Advanced Level and Advanced Subsidiary Level syllabuses and some Ordinary Level syllabuses.





Page 2	Mark Scheme: Teachers' version	Syllabus	Paper
	GCE AS/A LEVEL – October/November 2011	9709	43

#### Mark Scheme Notes

Marks are of the following three types:

- M Method mark, awarded for a valid method applied to the problem. Method marks are not lost for numerical errors, algebraic slips or errors in units. However, it is not usually sufficient for a candidate just to indicate an intention of using some method or just to quote a formula; the formula or idea must be applied to the specific problem in hand, e.g. by substituting the relevant quantities into the formula. Correct application of a formula without the formula being quoted obviously earns the M mark and in some cases an M mark can be implied from a correct answer.
- A Accuracy mark, awarded for a correct answer or intermediate step correctly obtained. Accuracy marks cannot be given unless the associated method mark is earned (or implied).
- B Mark for a correct result or statement independent of method marks.
- When a part of a question has two or more "method" steps, the M marks are generally independent unless the scheme specifically says otherwise; and similarly when there are several B marks allocated. The notation DM or DB (or dep\*) is used to indicate that a particular M or B mark is dependent on an earlier M or B (asterisked) mark in the scheme. When two or more steps are run together by the candidate, the earlier marks are implied and full credit is given.
- The symbol √ implies that the A or B mark indicated is allowed for work correctly following on from previously incorrect results. Otherwise, A or B marks are given for correct work only. A and B marks are not given for fortuitously "correct" answers or results obtained from incorrect working.
- Note: B2 or A2 means that the candidate can earn 2 or 0. B2/1/0 means that the candidate can earn anything from 0 to 2.

The marks indicated in the scheme may not be subdivided. If there is genuine doubt whether a candidate has earned a mark, allow the candidate the benefit of the doubt. Unless otherwise indicated, marks once gained cannot subsequently be lost, e.g. wrong working following a correct form of answer is ignored.

- Wrong or missing units in an answer should not lead to the loss of a mark unless the scheme specifically indicates otherwise.
- For a numerical answer, allow the A or B mark if a value is obtained which is correct to 3 s.f., or which would be correct to 3 s.f. if rounded (1 d.p. in the case of an angle). As stated above, an A or B mark is not given if a correct numerical answer arises fortuitously from incorrect working. For Mechanics questions, allow A or B marks for correct answers which arise from taking *g* equal to 9.8 or 9.81 instead of 10.



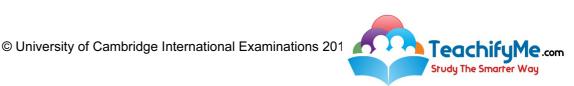
Page 3	Mark Scheme: Teachers' version	Syllabus	Paper
	GCE AS/A LEVEL – October/November 2011	9709	43

The following abbreviations may be used in a mark scheme or used on the scripts:

- AEF Any Equivalent Form (of answer is equally acceptable)
- AG Answer Given on the question paper (so extra checking is needed to ensure that the detailed working leading to the result is valid)
- BOD Benefit of Doubt (allowed when the validity of a solution may not be absolutely clear)
- CAO Correct Answer Only (emphasising that no "follow through" from a previous error is allowed)
- CWO Correct Working Only – often written by a 'fortuitous' answer
- ISW Ignore Subsequent Working
- MR Misread
- PA Premature Approximation (resulting in basically correct work that is insufficiently accurate)
- SOS See Other Solution (the candidate makes a better attempt at the same question)
- SR Special Ruling (detailing the mark to be given for a specific wrong solution, or a case where some standard marking practice is to be varied in the light of a particular circumstance)


### Penalties

- MR –1 A penalty of MR –1 is deducted from A or B marks when the data of a question or part question are genuinely misread and the object and difficulty of the question remain unaltered. In this case all A and B marks then become "follow through  $\sqrt{2}$ " marks. MR is not applied when the candidate misreads his own figures – this is regarded as an error in accuracy. An MR -2 penalty may be applied in particular cases if agreed at the coordination meeting.
- PA –1 This is deducted from A or B marks in the case of premature approximation. The PA -1 penalty is usually discussed at the meeting.

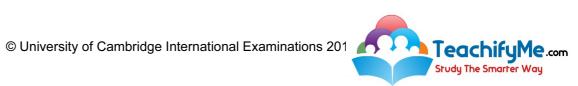


Page 4	Page 4 Mark Scheme: Teachers' version		Paper	
	GCE AS/A LEVEL – October/November 2011	9709	43	

1	(i)	M1		For using the gradient property for
				acceleration or $v = u + at$
	Acceleration is $0.02 \text{ ms}^{-2}$	A1		
	Acceleration is $-0.21 \text{ ms}^{-2}$	A1	3	
	(ii) $[\frac{1}{2}(1.5+2.1)\times 30 + \frac{1}{2}2.1\times 10 - \frac{1}{2}2.2\times 20]$	M1		For using the area property for displacement
	Distance AB is 42.5 m	A1	2	
	(iii) Total distance walked is 86.5 m	B1ft	1	ft error in '64.5' or '22.0' or both
2		M1		For resolving in <b>i</b> and <b>j</b> directions.
	$X = 31 + 26\cos\alpha, Y = 58 - 26\sin\alpha$	A1		
	X = 55, Y = 48	A1		May be implied
		dM1		For using $R = (X^2 + Y^2)^{\frac{1}{2}}$ or tan $\theta = Y/X$
	Resultant is 73N or Direction is at 41.1° to <b>i</b> direction	A1		
	Direction is at 41.1° to <b>i</b> direction or Resultant is 73N	B1	6	
Alt	ernative solution for Q2			
	[tan $\theta_{12} = 58/31$ , $R_{12}^2 = 31^2 + 58^2$ ]	M1		For finding an angle and the hypotenuse of a right angled $\Delta$ whose other sides are 31 & 58
	$\theta_{12} = 61.9^{\circ}$ and $R_{12} = 65.76$	A1		
	[Incl. angle = $(180 - \theta_{12} - \alpha)^{\circ}$ , R <sup>2</sup> = 26 <sup>2</sup> + R <sub>12</sub> <sup>2</sup> - 2 × 26R <sub>12</sub> cos (incl. angle)]	M1		For finding the included angle between sides $R_{12}$ and 26 and using the cosine rule to find R
	Incl. angle = $95.5^{\circ}$ , Resultant is 73 N	A1		
	$[\sin \beta = 26\sin 95.5/73; \ \theta = 61.9 - \beta]$	M1		For using the sine rule in the triangle to find the angle opposite 26 and subtracting this from $\theta_{12}$
	Direction is at 41.1° to i direction	A1		
3		M1		For using Newton's second law
	0.9g - 7.2 = 0.9a (a = 2)	A1		
	$[v^2 = 2 \times (0.9g - 7.2)/0.9 \times 2] \qquad (v = \sqrt{8})$	M1		For using $v^2 = (0^2) + 2ah$
	$u_{slack} = v_{taut} = 2\sqrt{g-8}$	B1ft		ft incorrect equation for a
	[distance = 4 - 32/g]	M1		For using $(0^2) = u^2 - 2gh$ and distance = 2h
	Distance is 0.8 m	A1	6	



	Page 5		eachers' version		Syllabus Paper	
		GCE AS/A LEVEL – C	ctober/November	201	11 9709 43	
4	(i) 0.8g ×	4	B1		For finding PE at A For using $\frac{1}{2}$ mv <sub>C</sub> <sup>2</sup> = PE <sub>A</sub> or	
	[1/2 0.8	$v^2 = 32$ ]	M1		$\frac{1}{2}$ mv <sub>B</sub> <sup>2</sup> = PE <sub>A</sub> and v <sub>C</sub> = v <sub>B</sub>	
	Speed	at C = $8.94 \text{ ms}^{-1}$	A1	3		
		$F = 0.3(0.8g) \text{ and } -2.4 = 0.8a \text{ of } 0.8g)$ and $WD = 2.4 \times 5$ ]	or M1		For using $F = \mu$ mg and either Newton's 2 <sup>nd</sup> law to find a or WD = F × BC	
	$[v^2 = a$	$ns(i)^2 - 2 \times 3 \times 5 \text{ or } \frac{1}{2} 0.8v^2 = 3.$	2 – 12] M1		For using either $v^2 = u^2 + 2as$ or $\frac{1}{2} mv^2 = PE loss - WD$ by F	
	Speed	at C = $7.07 \text{ ms}^{-1}$	A1	3		
5	(i)		M1		For using $s = \int v dt$	
	Displa	cement is $2t^3 - kt^4/4$	A1	2		
	(ii) $t = 6/k$		B1	1		
	( / L	$6/k^3 - k \times 1296/4k^4 = 108$ $216 - 1296/4 = 108k^3$ ]	dM1		For substituting for t in displacem and equating to 108	ent
	<b>k</b> = 1		A1	2		
	(iv) dv/dt =	$= 12t - 3kt^2$	B1			
	= 0  wh	len $t = (0), 4$	B1			
	maxim	um value is 32	B1	3		
6			M1		For resolving forces horizontally	
	$R = T\cos 30$		A1			
			M1		For resolving forces vertically (either case)	
	F = Tsin30	-2g	A1		(preventing upwards motion)	
	-F = Tsin3	0 - 2g	A1		(preventing downwards motion)	
			M1		For using $F = \mu R$ (either case) and attempting to solve for T	1
	T = 2g/(sint)	$30 \pm 0.24 \cos 30$ ) either case	A1			
	T = 28.3 an	d T = 68.5	A1	8		



Page 6		ige 6	Mark Scheme: Teachers' version			Syllabus	Paper
			GCE AS/A LEVEL -	October/Novembe	r 20 <sup>-</sup>	11 9709	43
7	(i)	DF = 3000	00/v or				
		WD by DI	$F = 30000 \times 100$	B1			
			750 (v = 40) or				
		WD by DI	$F = WD by R = 750 \times AB$	B1			
		Distance A	AB is 4000 m	B1	3		
	(ii)	-750 = 60	0 a $(a = -1.25)$	B1			
		$20^2 = 40^2$	+ 2(-1.25)BC	M1		For using $v^2 = u^2 + 2a$	s
		Distance H	3C = 480  m	A1	3		
	Alte	ernative for	<u>(ii)</u>				
				M1		For using 'Loss of ene against resistance'	ergy = WD
		<sup>1</sup> / <sub>2</sub> 600(40 <sup>2</sup>	$(2-20^2) = 750(BC)$	A1			
		Distance H	3C = 480  m	A1			
	(iii)	WD by en	$gine = 30000 \times 14$	B1			
		Gain in K	$E = \frac{1}{2} \ 600 \ (30^2 - 20^2)$	B1			
		[750 × CE	$0 = 420\ 000 - 150\ 000]$	M1		For using $750 \times CD =$ WD by engine – gain	
		Distance (	CD is 360 m	A1	4		

